Recycle Your Old Computer





Today we'll cover:

- Why is it important?
- What to do with your old computer
- Software options
- Hardware options
- Ways to get paid
- Recycling centers





Electronics are made to go out of date typically five to seven years after they are purchased, so consequently, many people have a lot of electronic waste!

Disposing of computers and other electronics improperly can hurt the environment and put your personal information at risk.

Thankfully, there are several easy solutions that you do not have to be a computer expert to utilize.



Here at EPL

Some important information about computer safety that many people do not know:

- 1. Deleting a file or application may not fully delete the file, as it is often possible to retrieve deleted files from a computer using special software.
- 2. There are many components of a computer that will stop a computer from functioning. Just because a computer no longer works does not mean that the memory or storage space are damaged in any way.



Information Safety


- 3. Traditional waste disposal methods (in other words, your trashcan) are not always safe, and waste may travel through many hands before it makes its way into a landfill.
- 4. Most people store unprotected vital information, including passwords, credit card information, and personal information, on their hard drive.





 $elmlib.org/facebook \cdot elmlib.org/twitter \cdot elmlib.org/yelp \cdot elmlib.org/pinterest \cdot elmlib.org/flickr \cdot elmlib.org/youtube \cdot elmlib.org/instagram (flickr \cdot elmlib.org/soutube \cdot elmlib.org/soutube \cdot elmlib.org/instagram (flickr \cdot elmlib.org/soutube \cdot elmlib.org/instagram (flickr \cdot elmlib.org/soutube \cdot elmlib.org/s$

Electronic waste is extremely hazardous to the environment, local landfills, and is often shipped oversees where this waste degrades the health and the land of several countries. By properly disposing of batteries and electronics, we can be more responsible consumers and citizens.



Environmental Factors

Electronic Products Recycling & Reuse Act

Effective January 1, 2012 Illinois banned most e-waste from landfills.

This includes: TVs, Computers, Printers, VCRs, Cell Phones, Scanners, Video Game Consoles, etc.

Many places that sell electronics now will recycle old electronics for free. (Best Buy)

Some towns also have e-waste drop-off points. (Addison Township, Elmhurst, Bensenville) http://www.elmhurst.org/index.aspx?NID=1266



IL Electronic Waste

The first thing to do when throwing out an old computer is **to come up with a plan.** The three largest options for getting rid of an old computer are:

- Privately Sell
- Trade
- Recycle



What to do with it?

Old electronics can be worth some money (but usually only if they are less than five years old).

Some options for selling a computer include:

Private Sales – eBay, Craigslist, classifieds, etc.

Companies that purchase pre-used electronics – including Gazelle.com, actionpc.com.



Sell your computer

Several Computer Companies also have recycling options including:

Dell- <u>http://www.dell.com/learn/us/en/uscorp1/dell-</u> <u>environment-recycling</u>

Dell suggests recycling computers at Goodwill.



Recycling Programs

Apple-Recycling program:

Apple products tend to have a higher resale value

https://ww w.apple.co m/recycling L



Get an Apple Store Gift Card for your old device.

Send us your old iPhone, iPad, Mac, or PC for reuse or recycling. If it has monetary value, we'll apply that toward an Apple Gift Card. If not, we can recycle it responsibly for you.

Get started >

Apple Recycling Program

Reuse and Recycling Program iPo

iPod and Mobile Phone Recycling Program



Recycle your iPod or mobile phone responsibly.

At no cost to you, send us your iPod or any mobile phone by mail, and we'll recycle it for you. Or bring your old iPod to an Apple Retail Store and get 10 percent off a new one.¹

Get started >



Recycling Programs

Microsoft- recycle products or trade-in for value on a new product:

http://www.microsoft.com/en-us/store/locations/recycle





Don't throw away free money. Trade in before you upgrade

To get started, simply bring your laptop, tablet, phone, gaming console or games to your local Microsoft retail store and check out our competitive trade-in program. If your device or game has value, we'll provide you with a Microsoft retail store credit so you can trade up to the latest device or hottest game titles.* If it doesn't have value, we will wipe it of all data and safely recycle it for you. It's fast, easy, and free of charge.



Recycling Programs

HP- Offers a variety of options including Recycling, Trade-in, Donations, and Data Destruction

http://www8.hp.com/us/en/hp-information/environment/productrecycling.html#.VMI0u9XF_ME





Used equipment for credit toward new HP products

Trade-In any brand, any IT asset, any quantity. Put older equipment to good use by extracting its value to go towards purchase of your new HP solution.



Recycling Programs

Free Software to delete Contents of Hard

Drive- This software erases **the entire hard drive** 3 to 14 times to make sure that data is truly inaccessible

Darik's Boot and Nuke – Free and

Easy to use

http://www.dban.org/ https://www.youtube.com/watch?v=ewisIDG-K-E

Wipe Disk- Free and Easy to use

http://www.diskwipe.org/

Kill Disk- Free and Easy to use

http://www.killdisk.com/downloadfree.htm



Erasing Software

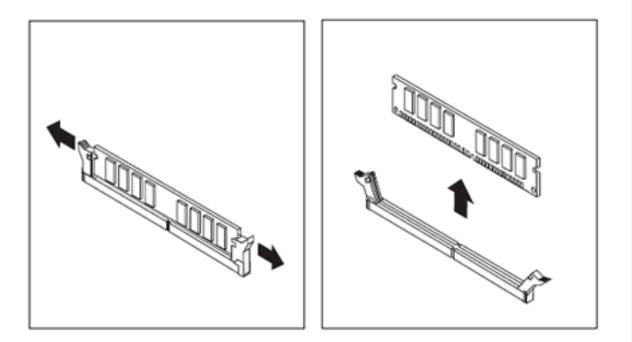
To clear your computer's information fully, you don't need to be a computer expert to remove and dispose of it.

The two parts of the computer that store information are the RAM and the Hard Drive.



Hardware Removal

RAM is the computer's short term memory. RAM is often stored in memory sticks that are easy to remove and upgrade. To remove, unhook the latches right and left of the memory stick. Consult a manual, the Internet, or a YouTube video to find your computer's RAM.

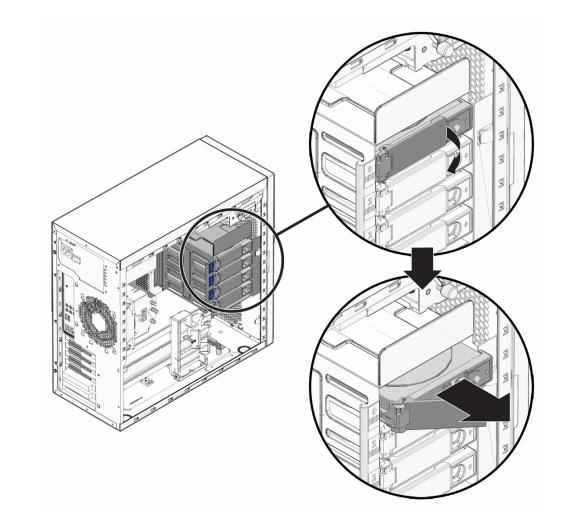




RAM Removal

The hard drive is the main storage location of information on a computer. Depending on whether you have a laptop or a desktop, the hard drive may be in drastically different locations or different sizes.

Pretty much all hard drives will be in in a rectangular shape.





Hard Drive Removal

Dismantling a hard drive is also a way to insure your data has been destroyed. Data is stored on the 'platter' or disk inside the hard drive. Scratching or bending the platter will destroy the hard drive.

What you will need:

-Multiple size hex screwdrivers

-Pliers

-Patience

https://www.youtube.com/watch?v=tg0pkA mI0RM





Destroy Hard Drive

http://www.samedaycomputers.com/wpcontent/uploads/2011/09/desktop-computer-sale.jpg http://support.lenovo.com/us/en/documents/~/media/Images/Mi gratedAssets/pc/support/site_wss/d/d20_ram3.ashx?w=430&h=23 5

http://docs.oracle.com/cd/E19127-01/ultra27.ws/820-6776/images/123263.gif



